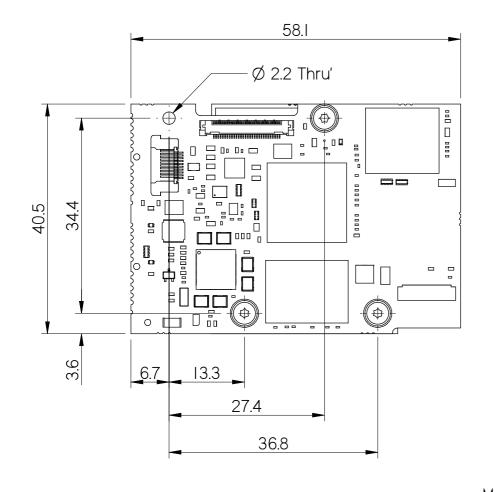
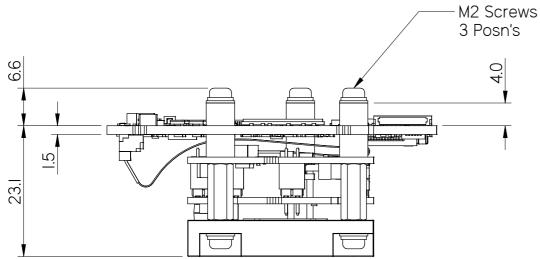
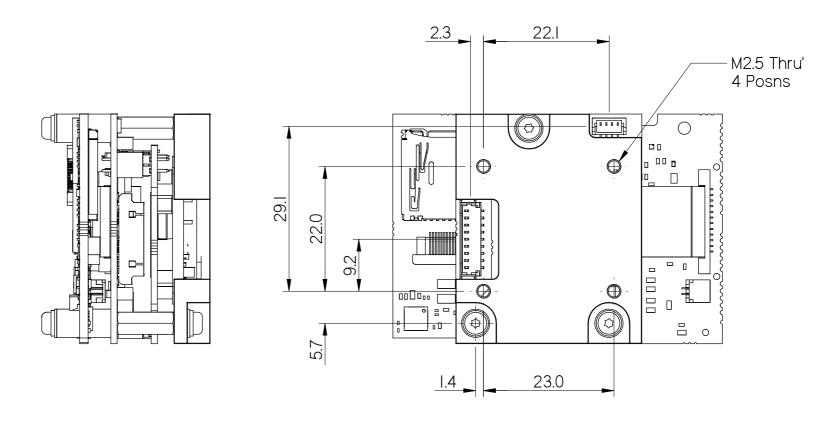
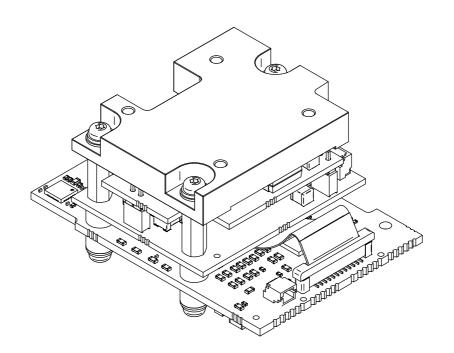
3RD ANGLE PROJECTION DO NOT SCALE









Whilst every effort has been made to ensure that the information contained in this drawing and the associated CAD data in electronic form is accurate and correct, Active Silicon cannot be held liable for errors or omissions. Should any errors or omissions be discovered, Active Silicon will use all reasonable endeavours to correct and re-issue the drawings and CAD data as fast as practical.

Please note that some electrical components can vary slightly in size from batch to batch and for that reason any mechanical design integration should use the maximum component height plane as shown in this drawing and not individual component heights.

All Dimensions in millimetres (mm) and for reference only

© 2025 Active Silicon

Mechanical Overview

Harrier IP Camera Interface Board System, PoE

DRAWN
Keith Baker

DRAWING NUMBER

DRAWING NUMBER

DATE
APPROVED
PL ✓ PE ✓ TD ✓
SHEET A

MO-AP29C01-0134-0101

1 of 1